

### DEFENSE INFORMATION SYSTEMS AGENCY

P. O. BOX 549 FORT MEADE, MARYLAND 20755-0549

IN REPLY REFER TO: Joint Interoperability Test Command (JTE)

2 February 2018

## MEMORANDUM FOR DISTRIBUTION

SUBJECT: Joint Interoperability Certification of the Dell EMC Unity Family OE 4.2

References: (a) Department of Defense Instruction 8100.04, "DoD Unified Capabilities (UC)," 9 December 2010

- (b) Office of the Department of Defense Chief Information Officer, "Department of Defense Unified Capabilities Requirements 2013, Change 1," June 2016
- (c) through (d), see Enclosure
- 1. **Certification Authority.** Reference establish the Joint Interoperability Test Command (JITC) as the Joint Interoperability Certification Authority for the Department of Defense Information Network (DoDIN) products, Reference (b).
- 2. Conditions of Certification. The Dell EMC Unity Family OE 4.2; hereinafter referred to as the System Under Test (SUT), meets the critical requirements of the Unified Capabilities Requirements (UCR), Reference (b), and is certified for joint use as a Data Storage Controller (DSC) with the conditions described in Table 1. The Dell EMC Unity Flash 650 and Dell EMC Unity Hybrid 400 models were tested. The additional EMC Unity models, listed in Table 4, are also certified with the conditions described in Table 1. These additional models utilize the same software and similar hardware. JITC analyses determined these systems to be functionally identical to the Unity Flash 650 and the Unity Hybrid 400; therefore, they are covered under this certification. This certification expires upon changes that affect interoperability, but no later than the expiration date listed in the DoDIN Approved Products List (APL) memorandum.

**Table 1. Conditions** 

Condition	Operational Impact	Remarks
UCR Waivers		
None.		
Conditions of Fielding		
TDR DMC-0669-001: The SUT does not Support the GNS or single Name space functionality. The SUT supports only "in-band" (local) single namespace functionality. Not certified for "out-of-band" Global Namespace support.	Minor	See note 1.

**Table 1. Conditions (continued)** 

Condition	Operational Impact	Remarks
<b>TDR DMC-0669-003</b> : The SUT does not support statically provisioned or dynamically adjusted large IP packet receive buffers for replication (mirroring) session traffic received on the Ethernet physical interfaces. Data must be sent across terrestrial networks.	Minor	See note 1.
<b>TDR DMC-0669-005</b> : Per the vendor LoC, the SUT does not support Rapid recovery from sensitive data spills, where the wrong data is accidentally written to the wrong place. Vendor is required to add the necessary steps to erase the data accidentally written to wrong place in the Military Unique Deployment Guide.	Minor	See note 1.
<b>TDR DMC-0669-006</b> : The SUT does not provide Class of Service and Quality of Service marking on egress traffic at layer 3 per Section 6, Network Infrastructure End-to-End Performance. The SUT must be deployed with a site provided switch listed on the Approved Products List.		See note 1.
Open Test Discrepancies		
<b>TDR DMC-0669-002</b> : The SUT does not support a configurable MTU between 1280 bytes and 1540 bytes to ensure packets can transit type 1 encryptors. The system default MTU shall be 1540 bytes.	Minor	See note 2.
TDR DMC-0669-004: The SUT does not support client-side load balancing.	None	See note 3.

<sup>1.</sup> DISA has accepted and approved the vendor's POA&M and adjudicated this discrepancy as having a minor operational impact with a condition of fielding. The SUT does not support disparate and remote network based file systems because the GNS exists within a DSC cluster which must be co-located in a campus type environment. The SUT supports only "in-band" (local) single namespace functionality. The SUT is not certified for "out-of-band" Global Namespace support.

- 2. DISA has accepted and approved the vendor's POA&M and adjudicated this discrepancy as having a minor operational impact.
- 3. DISA has accepted and approved the vendor's POA&M and adjudicated this discrepancy as a change requirement having a no operational impact. DISA stated the intent to change this requirement in the next version of the UCR.

## LEGEND:

MTU Maximum Transmission Unit DISA Defense Information Systems Agency POA&M Plan of Action and Milestones DSC Data Storage Controller SUT System Under Test **GNS** Global Name Service **UCR** Unified Capabilities Requirements IΡ Internet Protocol Letter of Compliance

Table 4 provides a DoDIN APL product summary.

3. **Interoperability Status.** Table 2 provides the SUT interface interoperability status and Table 3 provides the Capability Requirements (CR) and Functional Requirements (FR) status.

**Table 2. SUT Interface Status** 

Interface	Threshold CR/FR Requirements (See Note 1.)	Status	Remarks	
Netwo	ork Attached Storage (N	(AS) Interfaces		
1 GbE (Ethernet) (R)	1	Met		
10 GbE (Ethernet) (R)	1	Met		
S	torage Array Net (SAN)	Interfaces		
Fibre Channel (FC)	1	Met		
FC Protocol (FCP)	1	Met		
Out-of-band Management Interfaces				
10 Mbps Ethernet (R)	1	Met		
100 Mbps Ethernet (R)	1	Met		
1 GbE Ethernet (R)	1	Met		

# **Table 2. SUT Interface Status (continued)**

	Interface	Threshold CR/FR Requirements (See Note 1.)	Status	Remarks
	Conver	ged Network Adapter (	CNA) Interfaces	
	10 GbE (Ethernet) (O)	1	Not Tested	The SUT does not support this optional CNA interface.
	UCR does not identify interface CR/FR ap are cross-referenced with Table 3.	plicability. The SUT high-leve	el CR and FR ID numb	pers depicted in the Threshold CRs/FRs
CNA	Converged Network Adapter	NAS	Network Attached St	torage
CR	Capability Requirement	R	Required	_
FR	Functional Requirement	SAN	Storage Array Net	
GbE	Gigabit Ethernet	SUT	System Under Test	
ID	Identification	UCR	Unified Capabilities	Requirements
Mbps	Megabits per second			

## Table 3. SUT Capability Requirements and Functional Requirements Status

CR/FR ID	UCR Requirement (High-Level) (See note 1.)	UCR 2013 Reference	Status
1	Data Storage Controller (DSC) (R)	Section 14	Partially Met (See notes 2 and 3.)

- 1. The annotation of 'required' refers to a high-level requirement category. The applicability of each sub-requirement is provided in
- 2. The SUT met the requirements with the exceptions noted in Table 1. DISA adjudicated these exceptions as minor or as change requirements.
- 3. Security testing was accomplished by JITC-led Cybersecurity test teams and the results published in a separate report, Reference (c).

LEGEND:					
CR	Capability Requirement	R	Required		
DISA	Defense Information Systems Agency	SUT	System Under Test		
FR	Functional Requirement	UCR	Unified Capabilities Requirements		
ID	Identification				

# **Table 4. DoDIN APL Product Summary**

Dell EMC Unity Family					
OE 4.2					
Data Storage Controller					
The SUT performs data replication, mirroring, back-up, continuance of operation, and disaster recovery functions.					
Component Name (See note 2.)	Version	Remarks			
300, 300F, 350F, <u>400</u> , 400F, 450F, 500, 500F, 550F,600, <u>650F</u> ,	4.2				
	OE 4.2  Data Storage Controller  The SUT performs data replication, mirroring, back-up, continuance or recovery functions.  Component Name (See note 2.)	OE 4.2  Data Storage Controller  The SUT performs data replication, mirroring, back-up, continuance of operation, and recovery functions.  Component Name (See note 2.)  Version			

- 1. The detailed component and subcomponent list is provided in Enclosure 3.
- 2. Components bolded and underlined were tested by JITC. The other components in the family series were not tested, but are also certified for joint use. JITC certifies those additional components because they utilize the same software and similar hardware and JITC analysis determined them to be functionally identical for interoperability certification purposes.

## LEGEND:

		•		
ı	DoDIN	Department of Defense Information Network	JITC	Joint Interoperability Test Command
ı	F	Flash	SUT	System Under Test

- 4. **Test Details.** This certification is based on interoperability testing, review of the vendor's Letters of Compliance (LoC), DISA adjudication of open test discrepancy reports (TDRs), and DISA Certifying Authority (CA) Recommendation for inclusion on the DoDIN APL. Interoperability testing was conducted at JITC's Global Information Grid Network Test Facility at Fort Huachuca, Arizona, from 30 October through 9 November 2017 using test procedures derived from Reference (d). A follow-on Verification and Validation Interoperability test was conducted 27 November 1 December 2018 using test procedures derived from Reference (d). Review of the vendor's LoC was completed on 30 October 2017. DISA adjudication of TDRs was completed on 30 January 2018. Cybersecurity (CS) testing was conducted by JITC-led CS test teams and the results are published in a separate report, Reference (c). Enclosure 2 documents the test results and describes the tested network and system configurations. Enclosure 3 provides a detailed list of the interface, capability, and functional requirements.
- 5. Additional Information. JITC distributes interoperability information via the JITC Electronic Report Distribution (ERD) system, which uses Sensitive but Unclassified IP Data (formerly known as NIPRNet) e-mail. Interoperability status information is available via the JITC System Tracking Program (STP). STP is accessible by .mil/.gov users at <a href="https://stp.fhu.disa.mil/">https://stp.fhu.disa.mil/</a>. Test reports, lessons learned, and related testing documents and references are on the JITC Joint Interoperability Tool (JIT) at https://jit.fhu.disa.mil/. Due to the sensitivity of the information, the Cybersecurity Assessment Package (CAP) that contains the approved configuration and deployment guide must be requested directly from the APCO, e-mail: disa.meade.ie.list.approved-products-certification-office@mail.mil. All associated information is available on the DISA APCO website located at <a href="http://www.disa.mil/Services/Network-Services/UCCO">http://www.disa.mil/Services/Network-Services/UCCO</a>.
- 6. **Point of Contact (POC). Point of Contact (POC).** The JITC point of contact is Ms. Sibylle Gonzales, commercial telephone (520) 538-5483, DSN telephone 879-5483, FAX DSN 879-4347; e-mail address Sibylle.j.gonzales.civ@mail.mil; mailing address Joint Interoperability Test Command, ATTN: JTE (Ms. Sibylle Gonzales) P.O. Box 12798, Fort Huachuca, AZ 85670-2798. The APCO tracking number for the SUT is 1709401.

FOR THE COMMANDER:

3 Enclosures a/s

for RIC HARRISON
Chief
Networks/Communications & DoDIN
Capabilities Division

# JITC Memo, JTE, Joint Interoperability Certification of the Dell EMC Unity Family OE 4.2

Distribution (electronic mail):

DoD CIO

Joint Staff J-6, JCS USD(AT&L)

ISG Secretariat, DISA, JTA

U.S. Strategic Command, J665 US

Navy, OPNAV N2/N6FP12

US Army, DA-OSA, CIO/G-6 ASA(ALT), SAIS-IOQ

US Air Force, A3CNN/A6CNN

US Marine Corps, MARCORSYSCOM, SIAT, A&CE Division US

Coast Guard, CG-64

DISA/TEMC

DIA, Office of the Acquisition Executive NSG

Interoperability Assessment Team

DOT&E, Netcentric Systems and Naval Warfare

Medical Health Systems, JMIS IV&V HQUSAISEC,

**AMSEL-IE-IS** 

APCO

# **ADDITIONAL REFERENCES**

- (c) Joint Interoperability Test Command, "Cybersecurity Assessment Report for Dell EMC Unity Family OE 4.2 (Tracking Number 1709401)," October 2017
- (d) Joint Interoperability Test Command, "Data Storage Controller (DSC) Test Procedures For Unified Capabilities Requirements (UCR) 2013 Change 1," August 2016

## **CERTIFICATION SUMMARY**

1. SYSTEM AND REQUIREMENTS IDENTIFICATION. The Dell EMC Unity Family OE 4.2 is hereinafter referred to as the System Under Test (SUT). Table 2-1 depicts the SUT identifying information and requirements source.

Table 2-1. System and Requirements Identification

System Identification				
Sponsor	United States Army			
Sponsor Point of Contact	Jordan Silk, e-mail: jordan.r.silk.civ@mail.mil, phone: 520-533-7218			
Vendor Point of Contact	Joe Scala, e-mail: joe.scala@dell.com, phone:508-667-1230			
System Name	Dell EMC Unity Family OE 4.2			
Increment and/or Version	4.2			
Product Category	Data Storage Controller			
System Background				
Previous certifications	None.			
Tracking				
APCO ID	1709401			
System Tracking Program ID	6326			
Requirements Source				
Unified Capabilities Requirements	Unified Capabilities Requirements 2013, Change 1			
Remarks				
Test Organization(s)	Joint Interoperability Test Command, Fort Huachuca, Arizona			
LEGEND:				
AFF All Flash FAS	ID Identification			
APCO Approved Products Certification Office				
DoDIN Department of Defense Information N	Vetwork TN Tracking Number			

**2. SYSTEM DESCRIPTION.** A Data Storage Controller (DSC) is a specialized multiprotocol computer system with an attached disk array that serves in the role of a disk array controller and end node in Base/Post/Camp/Station (B/P/C/S) networks. The DSC is typically a Military Department (MILDEP) asset connected to the Assured Services Local Area Network (ASLAN); however, the DSC is not considered part of the ASLAN.

Dell EMC Unity DSC sets the new standards for midrange storage with a powerful combination of simplicity, modern design, affordable price point, and deployment flexibility. It is designed for all flash, delivers the best value, and is available in purpose-built (all flash or hybrid), converged deployment (through Virtual Computing Environment [VCE]), and as a software-defined virtual edition. Unity comes standard with all-inclusive software that enables new differentiated features, internet-enabled management and all Block and File services. A new 64 bit, 256 Tera Byte file system is included.

- Hybrid and All Flash solutions sets new standards for storage systems with compelling simplicity, modern design.
- Unity has a modern 2U architecture designed for all-flash, designed to support the high density Solid State Drives (SSDs) including 3 Dimensional (3D) Not And (NAND) triple level cell

drives. Unity includes automated data lifecycle management to lower costs, inline compression\*, built-in encryption, local point-in-time copies and remote replication, data-in-place conversions, and deep ecosystem integration with Virtual Machine (VM) ware and Microsoft.

- Unity dual-active controller system was designed to optimize the performance, density, and costs.
- Unity is available as a virtual storage appliance, purpose-built all flash or hybrid configurations, or as converged systems with one Unity operating environment that connects them all together.
- **3. OPERATIONAL ARCHITECTURE.** The Department of Defense Information Network (DoDIN) architecture is a two- level network hierarchy consisting of Defense Information Systems Network (DISN) backbone switches and Service/Agency installation switches. The Department of Defense (DoD) Chief Information Officer (CIO) and Joint Staff policy and subscriber mission requirements determine which type of switch can be used at a particular location. The DoDIN Capability (DC) architecture, therefore, consists of several categories of switches. Figure 2-1 depicts the notional operational DoDIN architecture in which the SUT may be used and Figure 2-2 the DSC functional model.
- **4. TEST CONFIGURATION.** The test team tested the SUT at JITC, Fort Huachuca, Arizona in a manner and configuration similar to that of a notional operational environment. Testing of the system's required functions and features was conducted using the test configurations depicted in Figures 2-3. Information Assurance testing used the same configurations.
- **5. METHODOLOGY.** Testing was conducted using DSC requirements derived from the Unified Capabilities Requirements (UCR) 2013, Reference (c), and DSC test procedures, Reference (d). Any discrepancies noted were written up in Test Discrepancy Reports (TDRs). The vendor submitted Plan of Action and Milestones (POA&M) as required. The remaining open TDRs were adjudicated by Defense Information Systems Agency (DISA) as minor. Any new discrepancy noted in the operational environment will be evaluated for impact on the existing certification. These discrepancies will be adjudicated to the satisfaction of DISA via a vendor POA&M, which will address all new critical TDRs within 120 days of identification.

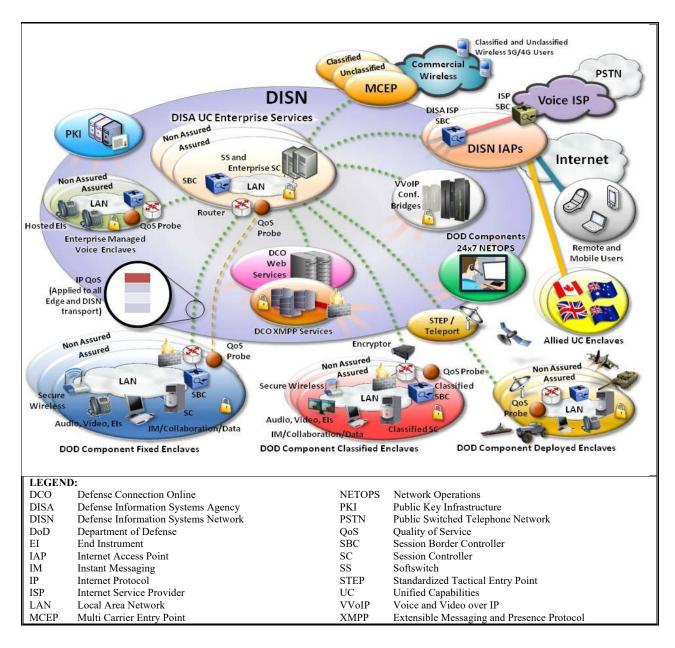


Figure 2-1. Notional DoDIN Network Architecture

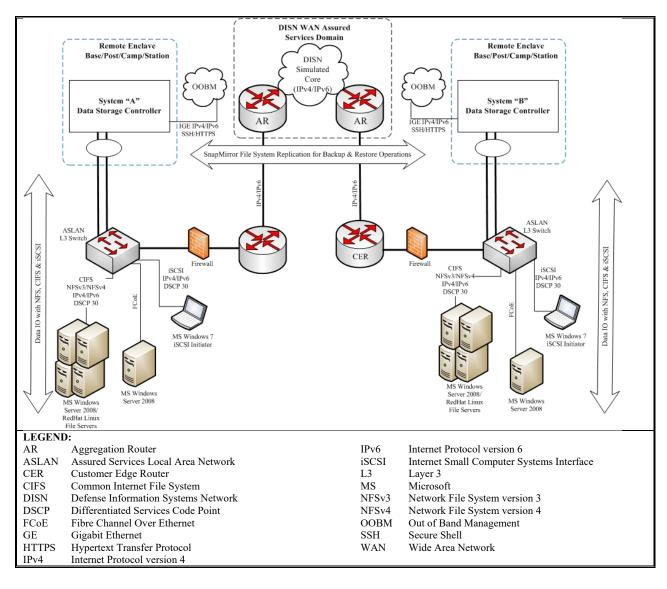


Figure 2-2. Data Storage Controller Functional Reference Model

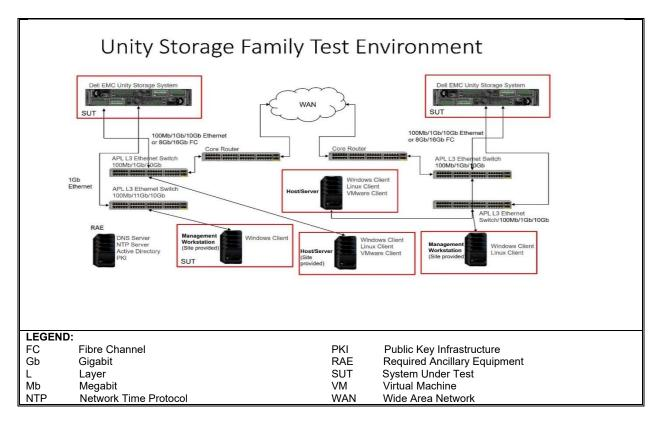


Figure 2-3. SUT Test Configuration

- 6. INTEROPERABILITY REQUIREMENTS, RESULTS, AND ANALYSIS. The interface, Capability Requirements (CR) and Functional Requirements (FR), and other requirements for DSCs are established by UCR 2013, Change 1, sections 14, 5, and 4.
- **a.** Interface Status. The JITC testing interface status of the SUT is provided in Table 3-1. The DSC shall provide physical interfaces for, as a minimum, Gigabit Ethernet (GbE) and 10 GbE in conformance with Institute of Electrical and Electronics Engineers (IEEE) 802.3 for Ethernet Local Area Network (LAN) interfaces. The SUT met the 1 GbE and 10 GbE Ethernet LAN interfaces requirements with testing. The system shall provide physical interfaces for outof-band management (OOBM) access and services with 10/100 Megabit per second (Mbps) Ethernet interfaces as a minimum. Services shall include remote access with at least one of the following protocols: Secure Shell version 2 (SSHv2), Transport Layer Security (TLS), Hyper Text Transfer Protocol Secure (HTTPS), and Simple Network Management Protocol (SNMP) version 3; and the protocols shall be secured in accordance with Section 4, Information Assurance. The SUT met the interface requirements with testing. The system may optionally provide Fiber Channel (FC) physical interfaces and FC Protocol (FCP) interfaces and services as per American National Standards Institute (ANSI) X3.230, X3.297, and X3.303. The SUT met this optional requirement with the testing. The system may optionally provide physical interfaces for FC over Ethernet (FCoE) services over a 10GbE physical interface in conformance with the ANSI T11 FC-BB-5 standard for FCoE with a Converged Network Adapter (CNA). The SUT does not support this optional requirement.

## b. Capability and Functional Requirements and Status.

- (1) The UCR 2013, section 14.2 includes the Storage System requirements in the subparagraphs below.
- (a) The system shall provide a Redundant Array of Independent Disks (RAID) for multiple disk drives. The system shall provide a configuration option to select the specific RAID level to be provisioned in the disk array. The RAID levels available for use shall be subject to the specific vendor implementation. At a minimum, the RAID level shall be dual parity RAID-6 for Serial Advanced Technology Attachment (SATA) drives and RAID-5 for Serial Attached Small Computer Systems Interface (SCSI) and FC drives, although stronger RAID levels are acceptable. The SUT utilizes dual parity Server Attached Storage (SAS) drives which are equivalent to dual parity RAID-6 drives. The SUT met this requirement with testing. Testing included removing one of the RAID-5 drives while writing data to Common Internet File System (CIFS) share using the 1GbE interface. The degraded drive status was displayed in the system status.
- (b) The system shall be capable of 99.9 percent availability. The SUT met this requirement with the vendor's Letter of Compliance (LoC), redundant equipment including but not limited to power supplies, data storage controllers, dual parity SAS drives, and vendor product availability documentation.
- (c) The system shall provide a management control function for low-level system monitoring and control functions, interface functions, and remote management. The management control function shall provide an Ethernet physical interface(s) for connection to the owner's (i.e., MILDEP) management network/LAN and also provide status. The monitoring shall include an initial system check, system cooling fans, temperatures, power supplies, voltages, and system power state tracking and logging. The SUT met this requirement with testing. Testing included a powering off one of the two power supplies. The SUT displayed the correct status and continued working. The system health status was reviewed prior and after the drive was removed.
- (d) The system shall provide data storage replication (e.g., mirroring) services [Internet protocol (IP) version 4 (IPv4) and version 6 (IPv6)] between systems that are configured as source and destination replication pairs. The replication operations shall provide capabilities for data backup replication, system replication and migration, and system disaster recovery (DR) services in support of continuity of operations (COOP) planning. The SUT met this requirement with testing. Testing included data backup, replication, system replication and migration, and data recovery operations.
- (e) When the system interfaces to an Integrated Data Protection (IDP) service and the IDP makes copies of data storage information on to another DSC for periodic data storage backup, DR/COOP, migration, and data archiving operation, the system replication service shall complete the replication regardless of the host connection protocols used between the application servers and the DSC. The SUT met this requirement with the vendor LoC.

- (f) The system replication and migration services shall provide capabilities to replicate data storage and configuration information onto another standby DSC system for migrating data storage information. The SUT met this requirement with testing. Data storage and configuration information was replicated onto a standby DSC using regular scheduled backup operation using asynchronous replication mode.
- (g) The system DR services shall provide capabilities to replicate data storage and configuration information onto another standby DSC system for DR/COOP. The SUT met this requirement with testing. Testing included backing up and replicating data storage and configuration information onto a standby DSC. The data on the standby DSC was accessible for DR/COOP.
- (h) The system shall provide configurable modes for replication (mirroring) operations between the source DSC and the destination DSC. During replication, both the source and the destination must be in a known good state. The configurable modes shall be Asynchronous or Synchronous and are depicted in UCR 2013, Change 1, Table 14.2-1, Replication Operation Modes. The SUT met this requirement with testing Synchronous and Asynchronous mode.
- (2) The UCR 2013, section 14.3 includes the Storage Protocol requirements in the subparagraphs below.
- (a) The system shall provide a Network File System version 3 (NFSv3) server for file systems data input/output (I/O). The SUT met this requirement with testing.
- (b) The system shall provide a NFS version 4 (NFSv4) server for file systems data I/O. The SUT met this optional requirement with testing.
- (c) The system shall provide a NFS version 4.1 (NFSv4.1) server, including support for parallel NFS for file systems data I/O. This optional requirement was not tested and therefore is not included in this certification.
- (d) The system shall provide a CIFS version 1.0 (CIFSv1.0) server for file systems data I/O. The SUT does not support CIFSv1.0. CIFSv1.0 is no longer used due to associated security risks.
- (e) The system shall provide a CIFS version 2.0 (CIFSv2.0) server for file systems data I/O. The SUT met this optional requirement with testing using a Windows based client. Wireshark captures showed protocol features.
- (f) The system shall provide Internet Small Computer Systems Interface (iSCSI) server (target) operations for data I/O of Logical Units (LUNs) to clients (initiators). The SUT met this optional requirement with testing using a Windows based client. Testing included the creation of LUNs, copying data files from the client machine to one of the LUNs, editing, deleting and reading copied files.

- (g) The system shall provide FCP server (target) operations for data I/O of FCP LUNs to clients (initiators). The SUT met this optional requirement with testing using a Windows based client. Testing included the creation of LUNs, copying data files from the client machine to one of the LUNs, editing and reading copied files using FCP only.
- (h) The system shall provide FCoE server (target) operations for data I/O of FCP LUNs to clients (initiators). The SUT does not support this optional requirement; therefore, this optional requirement is not included in the certification.
- (i) The system shall provide a HTTPS server for file system data I/O and management access to the storage controller operating system. The session shall be secured with SSL or Transport Layer Security (TLS), per Internet Engineering Task Force (IETF) Request for Comment (RFC) 5246, and shall comply with Section 4, Information Assurance, for that protocol. The SUT met the optional HTTPS server file system Input/Output with testing.
- (j) The system shall provide SSHv2 or TLS for management access to the storage controller operating system. The SSHv2 or TLS implementation shall comply with Section 4, Information Assurance, for that protocol. The SUT met this requirement with testing. SSHv2 was used for management access to the storage controller operating system.
- (k) The system shall provide Web-based Distributed Authoring and Versioning (WebDAV), per IETF RFC 4918, in support of Cloud-based virtualized storage infrastructures. The SUT does not support this optional requirement.
- (l) The system shall implement the Representational State Transfer (REST) software architecture for distributed hypermedia systems and Cloud-based virtualized storage infrastructures. The SUT does not support this optional requirement.
- (m) The system shall implement the Storage Networking Industry Association (SNIA) Cloud Data Management Interface (CDMI) standard. The SUT does not support this optional requirement.
- (n) The system shall provide Global Name Space (GNS) or single name space functionality. The GNS functionality shall provide the capability to aggregate disparate and remote network-based file systems to provide a consolidated view to reduce complexities of localized file management and administration. The GNS functionality shall provide large (i.e., 14 Petabyte [PB] or greater) working pools of disks, transparent data migration, and it shall serve to reduce the number of storage mount points and shares. Each system shall have a dedicated and unique GNS. The SUT does not support disparate and remote network based file systems because the GNS exists within a DSC cluster which must be co-located in a campus type environment. DISA has accepted and approved the vendor's POA&M and adjudicated this discrepancy as having a minor operational impact with a condition of fielding. The SUT supports only "in-band" (local) single namespace functionality. The SUT is not certified for "out-of-band" Global Namespace support.

- (3) The UCR 2013, section 14.4 includes the Network Attached Storage Interface requirements in the subparagraphs below.
- (a) The system shall provide physical interfaces for Gigabit Ethernet (GbE) and 10 Gigabit Ethernet (10 GbE) services in conformance with Institute of Electrical and Electronics Engineers (IEEE) 802.3 for Ethernet LAN interfaces. The SUT met this requirement with testing for the 10 GbE interface. The SUT met this requirement with testing. Wireshark captures showed no anomalies during the test with the 1 and 10 GbE interfaces.
- (b) The system shall be able to provision, monitor, and detect faults, and to restore Ethernet services in an automated fashion. The SUT met this requirement with the vendor's LoC, system logs, and system monitoring tool.
- (c) The system shall provide physical interfaces for OOBM access and services with 10/100 Mbps Ethernet interfaces as a minimum. Services shall include remote access with at least one of the following protocols: SSHv2, SSL, HTTPS, and SNMPv3; and the protocols shall be secured in accordance with Section 4, Cybersecurity. The SUT met this requirement with testing the remote access using SSHv2, SSL, HTTPS, and SNMPv3. CS testing is accomplished by a JITC-led Cybersecurity test team and the results published in a separate report, Reference (e).
- (d) When the system uses Ethernet, Fast Ethernet, GbE, and 10GbE interfaces, the interfaces shall be autosensing, auto-detecting, and auto-configuring with incoming and corresponding Ethernet link negotiation signals. Autosensing, auto-detecting, and auto-configuring only applies to interfaces below 10GbE interfaces. This requirement was met with testing.
- (e) Ethernet services of the system and the Logical Link Interworking Function (IWF) of the system shall terminate the Media Access Control (MAC) layer of Ethernet as described in Ethernet Standard IEEE 802.3. The SUT met this requirement with testing and the vendor's LoC.
- (f) Ethernet services of the system shall support jumbo frames with a configurable Maximum Transmission Unit (MTU) of 9000 bytes or greater, excluding Ethernet encapsulation. When Ethernet encapsulation is included in the frame size calculation, an additional 22 bytes must be included for the MAC header (14 bytes), the Virtual LAN (VLAN) tag (4 bytes), and the Cyclical Redundancy Check (CRC) Checksum (4 bytes) fields in the Ethernet frame, resulting in a maximum of 9022 bytes or greater. The system shall also support a configurable MTU between 1280 bytes and 1540 bytes to ensure packets can transit type 1 encryptors. The system default MTU shall be 1540 bytes. The SUT did not meet this requirement. The MTU size defaults to 1500 bytes and is not configurable. DISA adjudicated this exceptions as minor with the vendor POA&M.
- (g) Ethernet services of the system shall allocate a unique Ethernet MAC address to each Ethernet interface associated with a VLAN, as per IEEE 802.1Q. The SUT met this

requirement with testing which included assigning unique Ethernet MAC address to Ethernet interface associated with a VLAN.

- (h) Ethernet services of the system shall support "Link Aggregation," as per IEEE 802.3ad or IEEE 802.1AX-2008, and use with the Link Aggregation Control Protocol. The SUT met this requirement with the vendor LoC.
- (i) Ethernet services of the system shall provide Link Layer Discovery Protocol (LLDP), as per IEEE 802.1AB. The SUT supports this optional requirement but it was not tested; there, this optional requirement is not included in the certification.
- (4) The UCR 2013, section 14.5, states the system shall provide Fibre Channel (FC) physical interfaces and FCP interfaces and services as per American National Standards Institute (ANSI) X3.230, X3.297, and X3.303. The SUT met this requirement with the vendor's LoC and testing.
- (5) The UCR 2013, section 14.6 includes the Converged Network Adapter Interface requirements in the subparagraphs below.
- (a) The system shall provide physical interfaces for FCoE services over a 10GbE physical interface in conformance with the ANSI T11 FC-BB-5 standard for FCoE with a Converged Network Adapter (CNA). The SUT does not support this optional requirement; therefore, this optional requirement is not included in the certification.
- (b) The system shall provide physical interfaces for Data Center Bridging [DCB, also known as Converged Enhanced Ethernet (CEE)] features, and functionality, per the standards depicted in Table 14.6-1, Physical Interfaces for Data Center Bridging. The SUT does not support this optional requirement; therefore, this optional requirement is not included in the certification.
- (6) The UCR 2013, section 14.7 includes the IP Networking requirements in the subparagraphs below.
- (a) The system shall meet the IPv6 requirements defined in Section 5.2.2, Mapping of RFCs to UC Profile Categories, for a simple server/network appliance. The SUT met the IPv6 requirements with the vendor's LoC.
- (b) The system shall provide statically provisioned or dynamically adjusted large IP packet receive buffers for replication (mirroring) session traffic received on the Ethernet physical interfaces. The receive buffers may be statically provisioned or the operating system of the system may dynamically self-adjust the packet receive buffer size based on measurements of the E2E path bandwidth, Maximum Segment Size (MSS), Round Trip Time (RTT), and the percentage of packet loss. The system shall provide a default and minimum IP packet receive buffer size of 2048 KB per replication (mirroring) session. The system shall provide a statically provisioned or dynamically adjusting maximum IP packet receive buffer size of up to 8192 KB per replication (mirroring) session. The SUT does not support statically provisioning or

dynamically adjusting large IP packet receive buffers for replication (mirroring) session traffic received on the Ethernet physical interfaces. DISA has accepted and approved the vendor's POA&M and adjudicated this discrepancy as having a minor operational impact with a condition of fielding.

- (c) The system shall provide an optimized congestion control (congestion avoidance) algorithm in Transmission Control Protocol (TCP) for avoidance of traffic loss on communications paths in high-speed networks with high latency or large bandwidth-delay products. The SUT met this requirement with the vendor's LoC.
- (7) The UCR 2013, section 14.8 includes the Name Services requirements in the subparagraphs below.
- (a) The system shall provide Lightweight Directory Access Protocol (LDAP) directory services per IETF RFC 4510. The SUT met this requirement with the vendor's LoC.
- (b) The system shall provide Kerberos authentication service per IETF RFC 4120. The SUT met this requirement with the vendor's LoC.
- (c) The system shall provide Domain Name System (DNS) client functionality. The SUT does not support this requirement. DISA has accepted and approved the vendor's POA&M and adjudicated this discrepancy as change requirement.
- (d) The system shall provide Network Information Service (NIS) client directory service functionality. Although the SUT supports the NIS requirement, this optional requirement was not tested because a NIS server was not available and therefore is not included in this certification. There is no operational impact of not testing NIS. The SUT uses DNS and Cisco's native discovery protocol for client-server directory services.
- (e) The system shall provide NIS Netgroups client directory service functionality. This requirement is not applicable. Although the SUT supports the NIS server, this requirement was not tested because a NIS server was not available and therefore is not included in this certification. There is no operational impact of not testing NIS. The SUT provides DNS and Cisco's native discovery protocol for client-server directory services.
- (f) The system shall provide Network Basic Input/Output System (NETBIOS) over TCP/IP (NBT) Name Resolution and Windows Internet Name Service (WINS). Although the SUT supports WINS, this optional requirement was not tested because a WINS server was not available and therefore is not included in this certification. There is no operational impact since the SUT provides DNS functionality. DNS has replaced WINS since Microsoft made changes to NetBIOS, allowing it to use the TCP/IP stack to perform its job (NetBIOS over TCP/IP) and most DNS servers are able to handle NetBIOS requests.
- (g) The system shall provide Internet Storage Name Service (iSNS) client functionality per IETF RFC 4171. Although the SUT supports iSNS client functionality, this requirement was not tested because an iSNS server was not available for test and therefore is not

included in this certification. There is no operational impact since the SUT was able to provide discovery, management and configuration of iSCSI and Fibre Channel devices on the TCP/IP network without the use of an iSNS server.

- (h) If the system has a FC interface then the system shall provide FC Name and Zone Service. The SUT does not support this conditional requirement; therefore, this requirement is not included in the certification. The FC Name and Zone Service is a function of the FC switch and not a function of the SUT. DISA has previously adjudicated this discrepancy as a change requirement.
- (8) The UCR 2013, section 14.9 includes the Security Services requirements in the subparagraphs below.
- (a) The system shall provide IPSec per RFC 4301. The SUT met this optional requirement with the vendor's LoC.
- (b) The system shall provide Encapsulating Security Payload (ESP) per RFC 4303. The SUT met this optional requirement with the vendor's LoC.
- (c) The system shall provide Internet Key Exchange version 2 (IKEv2) per RFC 4306. The SUT met this optional requirement with the vendor's LoC.
- (d) The system shall provide a configurable Packet Filter (Firewall) service to block unauthorized access (for intrusion prevention) while permitting authorized communications. The Packet Filter service shall use a "stateless" design that does not degrade performance and shall filter all packets received based on interface, source IP address, protocol, port, Type of Service (TOS), or Time To Live (TTL). The Packet Filter service shall provide a configuration policy for defining combinations of multiple packet match rules and processing actions. The SUT met this requirement with the vendor's LoC.
- (e) The system shall provide encryption of data at rest at a minimum of AES-256 in accordance with Federal Information Processing Standard (FIPS) 140-2 level 1 or higher to provide the following capabilities:
- 1. Rapid crypto-shredding (destruction) of data, in accordance with National Institute of Standards and Technology 800-88, for tactical systems that operate in harm's way and may fall into enemy hands. The SUT met this requirement with the vendor's LoC.
- 2. Rapid recovery from sensitive data spills, where the wrong data is accidentally written to the wrong place. The SUT does not support this requirement. DISA has accepted and approved the vendor's POA&M and adjudicated this discrepancy as having a minor operational impact with a condition of fielding.
- (f) The system shall comply with all appropriate STIGs to include the Database Security Technical Implementation Guide. Security testing is accomplished by a JITC-led Cyberseccurity test team and the results published in a separate report, Reference (c).

- (9) The UCR 2013, section 14.10, states the system shall provide an Application Programming Interface (API) to enable interaction with other software and systems. The interactions shall include routines, data structures, object classes, and protocols used to communicate between the consumer and implementer of the API. The API protocol and message format (e.g., Extensible Markup Language [XML]) shall be subject to the specific vendor system operating system implementation. The SUT met this requirement with the vendor's LoC.
- (10) The UCR 2013, section 14.11 includes the Class of Service and Quality of Service requirements in the subparagraphs below.
- (a) The system shall provide Class of Service (CoS) and Quality of Service (QoS) marking on egress traffic at layer 2 per IEEE 802.1p and, Section 7.2.1.3, Class of Service Markings, and Section 7.2.1.4, Virtual LAN Capabilities. Traffic classification and marking must occur before the egress transmission of the Ethernet frame with a rule or policy engine that matches on various storage and management protocol types as offered by the system. The SUT does not support this requirement. DISA has accepted and approved the vendor's POA&M and adjudicated this discrepancy as having a minor operational impact with a condition of fielding.
- (b) The system shall provide CoS and QoS marking on egress traffic at layer 3 per Section 6, Network Infrastructure End-to-End Performance. Traffic classification and marking must occur before the egress transmission of the IP packet with a rule or policy engine that matches on various storage and management protocols that occur within the system, such as those listed in Table 14.11-1. The IP packets are marked in the TOS field of the IPv6 packet header with Differentiated Services Code Point (DSCP) values from 0 and 63, inclusive. These are to be used in the ASLAN, non-ASLAN, and extended networks for per-hop CoS and QoS traffic conditioning by the network elements. The SUT does not support this requirement. DISA has accepted and approved the vendor's POA&M and adjudicated this discrepancy as having a minor operational impact with a condition of fielding.
- (11) The UCR 2013, section 14.12 includes the Virtualization requirements in the subparagraphs below. The SUT does not support the optional vDSC capabilities. Therefore, the requirements in the following subparagraphs do not apply and are not included in this certification. There is no impact of the SUT not supporting this optional requirement.
- (a) The system shall provide virtualized Data Storage Controller (vDSC) functionality and individual protocol server processes. The vDSC shall meet all the requirements of a DSC with minor exceptions that are related to design and technical limitations associated with the complete virtualization of an operating system, which include internal counters for attributes of the physical system, QoS traffic processing, and per vDSC Mobile IP correspondent node binding cache limitations.
- (b) The vDSC capability within the system shall provide secure, Private Networking Domains (PNDs) for Ethernet, VLANs, and IP that isolate the network domains of system units. The PND shall support the use of duplicate IP addresses and IP subnet address

ranges among those of any other configured vDSC in the system. The PND shall provide a dedicated IP Forwarding Information Base (FIB) per vDSC.

- (c) The vDSC shall provide an individual Command Line Interface (CLI) context with the full command set of the system, with the scope of the commands limited to the individual vDSC CLI context.
- (d) The vDSC shall provide a programmatic API with the full command set of the system with the scope of the API commands limited to the individual vDSC context.
- (e) The vDSC capability within the system shall provide an individual GNS unique from the system or shall provide a single name space that provides the capability to aggregate disparate hardware and storage architectures into a single file system. The GNS shall provide the capability to aggregate disparate and remote network-based file systems, providing a consolidated view to reduce complexities of localized file management and administration. The GNS shall provide large working pools of disks and transparent data migration, and shall serve to reduce the number of storage mount points and shares. The single name space shall be spread across multiple physical network access server heads all representing the same file system without replication. The single name space shall include the ability to tier data automatically within the same file system.
- **c.** Hardware/Software/Firmware Version Identification. Table 3-3 provides the SUT components' hardware, software, and firmware tested. The JITC tested the SUT in an operationally realistic environment to determine its interoperability capability with associated network devices and network traffic. Table 3-4 provides the hardware, software, and firmware of the components used in the test infrastructure.
- 7. **TESTING LIMITATIONS.** JITC test teams noted the following testing limitations including the impact they may have on the interpretation of the results and conclusions:
- a. Although the SUT supports the NIS requirement, this optional requirement was not tested because a NIS server was not available and therefore is not included in this certification. There is no operational impact of not testing NIS. The SUT uses DNS and Cisco's version of LDAP for client-server directory services.
- b. Although the SUT supports the NIS server, this requirement was not tested because a NIS server was not available and therefore is not included in this certification. There is no operational impact of not testing NIS. The SUT provides DNS and Cisco's version of LDAP for client-server directory services.
- c. Although the SUT supports WINS, this optional requirement was not tested because a WINS server was not available and therefore is not included in this certification. There is no operational impact since the SUT provides DNS functionality. DNS has replaced WINS since Microsoft made changes to NetBIOS, allowing it to use the TCP/IP stack to perform its job (NetBIOS over TCP/IP) and most DNS servers are able to handle NetBIOS requests.

- d. Although the SUT supports iSNS client functionality, this requirement was not tested because an iSNS server was not available and therefore is not included in this certification. There is no operational impact since the SUT was able to provide discovery, management and configuration of iSCSI and Fibre Channel devices on the TCP/IP network without the use of an iSNS server.
- **8. CONCLUSION(S).** The SUT meets the critical interoperability requirements for a Data Storage Controller in accordance with the UCR and is certified for joint use with other UC Products listed on the Approved Products List (APL). The SUT meets the interoperability requirements for the interfaces listed in Table 3-1.

## **DATA TABLES**

Table 3-1. SUT Interface Status

		Threshold CR/FR	2		
	Interface	Requirements		Status	Remarks
		(See Note 1.)			
	Netwo	ork Attached Storage	(N	AS) Interfaces	
	1 GbE (Ethernet) (R)	1		Not Met	See Note 2.
	10 GbE (Ethernet) (R)	1		Met	
	St	torage Array Net (SA	N)	Interfaces	
	Fibre Channel (FC)	1		Met	
	FC Protocol (FCP)	1		Met	
	O	ut-of-band Managem	ent	Interfaces	
	10 Mbps Ethernet (R)	1		Met	
	100 Mbps Ethernet (R)	1		Met	
	1 GbE Ethernet (R)	1		Met	
	Conver	ged Network Adapte	r (0	CNA) Interfaces	
	10 GbE (Ethernet) (R)	1		Met	
colum	C(S):  UCR does not identify interface CR/FR apole are cross-referenced with Table 3.  SUT does not support 1 GbE NAS interface				-
LEGE	CND:				
CNA	Converged Network Adapter	NAS	3	Network Attached Sto	rage
CR	Capability Requirement	R		Required	
FR	Functional Requirement	SAN		Storage Array Net	
GbE	Gigabit Ethernet	SUT		System Under Test	

# Table 3-2. Capability and Functional Requirements and Status

UCR

Unified Capabilities Requirements

CR/FR ID	UCR Requirement (High-Level) (See note 1.)	UCR 2013 Reference	Status
	Data Storage Controller (DSC) (R)		
	Storage System (R)	14.2	Met
	Storage Protocol (R)	14.3	Partially Met (See note 2.)
	Network Attached Storage Interface (R)	14.4	Partially Met (See note 2.)
	Storage Array Network Interface (O)	14.5	Met
1	Converged Network Adapter Interface (O)	14.6	Not Tested (See note 4.)
1	IP Networking (R)	14.7	Partially Met (See note 2.)
	Name Services (R)	14.8	Partially Met (See note 2.)
	Security Services (R)	14.9	Partially Met (See notes 2 and 3.)
	Interoperability (R)	14.10	Met
	Class of Service and Quality of Service (R)	14.11	Partially Met (See note 2.)
	Virtualization (O)	14.12	Not Tested (See note 4.)

- 1. The annotation of 'required' refers to a high-level requirement category.
- 2. The SUT met the requirements with the exceptions noted in Table 1. DISA adjudicated these exceptions as minor or as change requirements.
- 3. Security testing was accomplished by JITC-led Cybersecurity test teams and the results published in a separate report, Reference (c)
- 4. The SUT does not support this optional requirement.

## LEGEND:

CR	Capability Requirement	O	Optional
DSC	Data Storage Controller	R	Required
DISA	Defense Information Systems Agency	SUT	System under Test

Defense Information Systems Agency Functional Requirement Internet Protocol SUT UCR FR IP Unified Capabilities Requirements

Identification

Megabits per second

ID

Mbps

Table 3-3. SUT Hardware/Software/Firmware Version Identification

Co	omponent (See note 1.)	Relea	se	Sub-component	Function		
300, 300	of, 350f, <u>400</u> , 400f, 450f, 500, 500f, 550f,600, <u>650f</u>	OE 4	2	Not Applicable	Primary and Secondary		
		OE 4	.2	Not Applicable	Data Storage Controllers		
NOTES	NOTES:						
1. Components bolded and underlined were tested by JITC. The other components in the family series were not tested, but are also certified for joint use. JITC certifies those additional components because they utilize the same software and similar hardware and JITC analysis determined them to be functionally identical for interoperability certification purposes.							
LEGEND:							
AFF	All Flash FAS	JITC	Joint Inte	roperability Test Comma	nd		
FAS	Fabric Attached Stroage	PCIe	Periphera	al Component Interconne	ct Express		
I/O	Input/Output	SUT	System U	Inder Test	_		
IOXM	I/O Expansion Module						

Table 3-4. Test Infrastructure Hardware/Software/Firmware Version Identification

System Name	Software Release	Function				
Required Ancillary Equipment						
Active Directory						
Public Key Infrastructure						
SysLog Server						
Test Network Components						
Cisco Nexus 5548UP (See note)	NX OS 6.0(2)N2(7)	Switch for Primary DSC and Secondary				
Dell PowerEdge R710 Server (See note)	Windows Servers 20012 R2 Standard Service	Management Server				
Dell N4032 10G Ethernet Switch (See note)	Dell Networking 6	Network Attached Storage				
32Gb Connectrix DS-6620B Fibre Channel Switch (See note)	Fabric Operating System 8.0.0	Fibre Channel Storage Area Network Channel Switch				
Dell S4048 ON	9.8(0.0P5)	Edge Switch				
Brocade NetIron	5.6.0aT183	Edge Switch				
Cisco 4506	15.0 (2) SG5	Layer 3 Router				
NOTE(S): The components are site provided.						
LEGEND: DSC Data Storage Controller OS Internetwork Operating System NX Nexus						